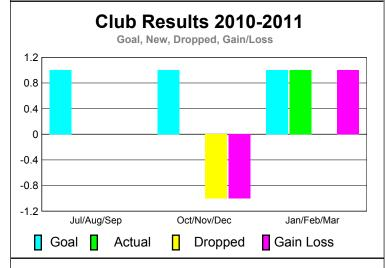
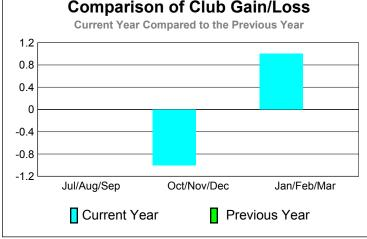
Totals

2010-2011 GMT Reports for District (or Undistricted) District 410 B REP OF SOUTH


GMT: Robert B Fowler Location: REP OF SOUTH AFRICA GMT CA: 6

		U	<u> LUBS</u>			
		<u>Club</u> 201	<u>Clubs</u> 2009-2010			
	New Club	Actual New	Actual Dropped	Gain/ Loss of	Gain/ Loss of	
Month	<u>Goal</u>	<u>Clubs</u>	<u>Clubs</u>	<u>Clubs</u>	<u>Clubs</u>	
Jul/Aug/Sep	1	0	0	0	0	
Oct/Nov/Dec	1	0	-1	-1	0	
Jan/Feb/Mar	1	1	0	1	0	ı

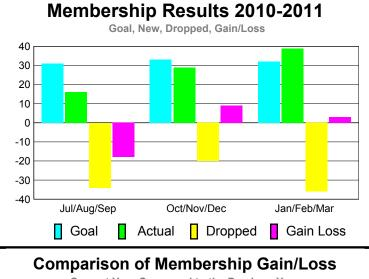


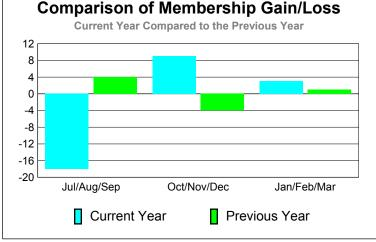


YTD Status Quo Clubs 2010-2011

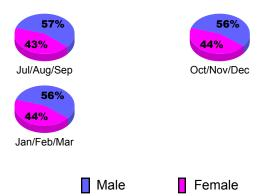


MEMBERSHIP **Membership** Results <u>Membership</u> 2010-2011 2009-2010 Gain/ Net **Actual** Actual Gain/ Memb New Dropped Loss of Loss of Month **Memb** Goal Memb Memb Memb Jul/Aug/Sep -34 -18 4 31 16 Oct/Nov/Dec 33 29 -20 9 -4 Jan/Feb/Mar 32 39 -36 3 1 Totals 96 84 -90 -6





Gender Comparison 2010-2011



Jan/Feb/Mar Totals


2010-2011 GMT Reports for District (or Undistricted) District 410 B SWAZILAND

Location: SWAZILAND GMT CA: 6 **GMT: Robert B Fowler**

		<u>Club</u> 201	<u>Clubs</u> 2009-2010		
	New Club		Actual Dropped	Gain/ Loss of	Gain/ Loss of
Month	Goal	Clubs	<u>Clubs</u>	Clubs	<u>Clubs</u>
Jul/Aug/Sep Oct/Nov/Dec	0 0	0 0	0 0	0 0	0 0

CLUBS

Club Results 2010-2011 Goal, New, Dropped, Gain/Loss								
1								
0.8								
0.6								
0.4								
0.2								
٥	Jul/Aug/\$		Oc	t/Nov/Dec		Jan/Feb/Mar		
	Goal	Actual		Dropped	G	ain Loss		

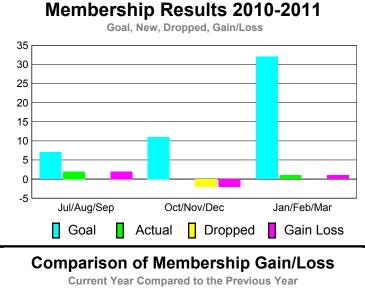


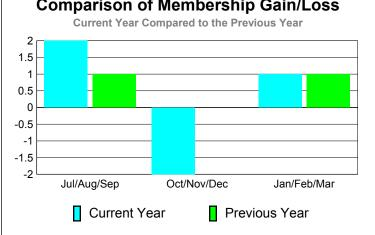
YTD Status Quo Clubs 2010-2011

Status Quo Clubs Compared to Status Quo Members 6 4 2 0 -2 -4 -6 Jul/Aug/Sep Oct/Nov/Dec Jan/Feb/Mar Status Quo Clubs

Total Status Quo Members	

MEMBERSHIP							
	<u>N</u>	Aember	Membership				
		201		2009-2010			
	<u> </u>						
	Net	Actual	Actual	Gain/	Gain/		
	Memb	New	Dropped	Loss of	Loss of		
Month	Goal	<u>Memb</u>	<u>Memb</u>	<u>Memb</u>	<u>Memb</u>		
Jul/Aug/Sep	7	2	0	2	1		
Oct/Nov/Dec	11	0	-2	-2	0		
Jan/Feb/Mar	32	1	0	1	1		
Totals	50	3	-2	1	2		





Gender Comparison 2010-2011

